

Clinical Governance Unit

TITLE

ims+ Clinical Incident Summary Report for April 2024.

PURPOSE

To provide the SLHD HC-CQC with the District ims+ Clinical Incident Summary Report for April 2024.

RECOMMENDATION

That the members of the HC-CQC note the information.

BACKGROUND

This report provides a monthly overview for:

- Clinical incidents with confirmed Harm Score 1 and 2 incidents notified in ims+
 - Harm Score 1 = 4

Harm Score 2 = 17

- Counts of all incidents notified in ims+ in the last 13 months
- The number of approved Clinical Investigation and Clinical Safety Check reports by facility, clinical stream and principal incident type.

CONSULTATION

Facility Clinical Governance Units

Author (or contact): Jennifer Graham, Clinical Audit and ims+ Manager Tel: 0491 225 349

Date: 09/05/2024

Approved by:

1. Dr Andrew Hallahan, Executive Director, Medical Services Clinical Governance and Risk

Date: 10/05/2024

| Title | SLHD Patient Incident Summary Report |
|------------------|---|
| Purpose | SLHD Clinical Quality Council Meeting May 2024 |
| Reporting Period | April 2024 |
| Date Prepared | 9 May 2024 |
| Data Source | Incident Management System (ims+) |
| Executive | Dr Andrew Hallahan, Executive Director Medical Services, Clinical Governance and Risk SLHD |
| Prepared By | Jennifer Graham, Clinical Audit and ims+ Manager SLHD |

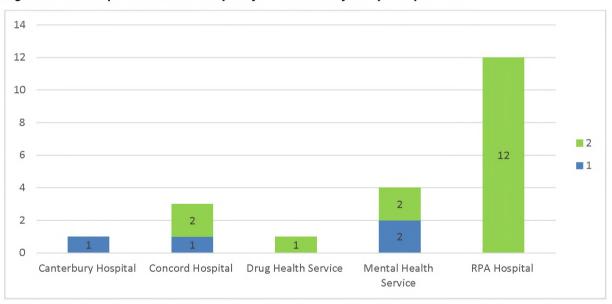
Section 1: Serious patient incidents (harm score (HS) 1 and 2) by confirmed HS and reported date

Table 1: Confirmed HS 1 and 2 patient incidents by facility/service* - April 2024

| Facility | HS 1 | HS 2 | Total |
|-----------------------|------|------|-------|
| Canterbury Hospital | 1 | 0 | 1 |
| Concord Hospital | 1 | 2 | 3 |
| Drug Health Service | 0 | 1 | 1 |
| Mental Health Service | 2 | 2 | 4 |
| RPA Hospital | 0 | 12 | 12 |
| Total | 4 | 17 | 21 |

^{*}Please note, facilities not included in table 1 had no confirmed HS 1 or 2 reported

Figure 1: Serious patient incidents by confirmed HS and facility* – April 2024



^{*}Please note, facilities not included in figure 1 had no confirmed HS 1 or 2 reported in the reporting period.

SLHD Patient Incident Summary Report - April 2024

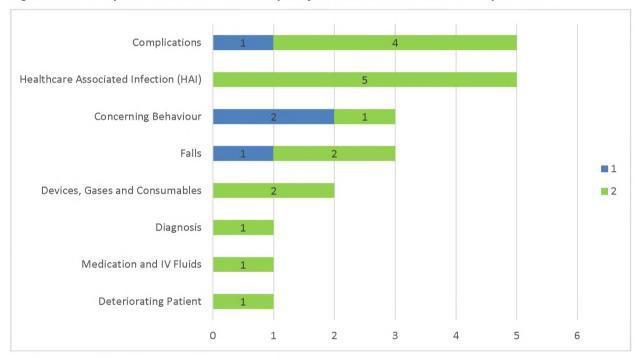
Section 2: Serious patient incidents in SLHD by confirmed HS and Principal Incident Type (PIT)

Table 2: Serious patient incidents in SLHD by confirmed harm score and PIT* - April 2024

| Incident type | HS 1 | HS 2 | Total |
|---------------------------------------|------|------|-------|
| Complications | 1 | 4 | 5 |
| Concerning Behaviour | 2 | 1 | 3 |
| Deteriorating Patient | 0 | 1 | 1 |
| Devices, Gases and Consumables | 0 | 2 | 2 |
| Diagnosis | 0 | 1 | 1 |
| Falls | 1 | 2 | 3 |
| Healthcare Associated Infection (HAI) | 0 | 5 | 5 |
| Medication and IV Fluids | 0 | 1 | 1 |
| Total | 4 | 17 | 21 |

^{*}The concerning behaviour category includes aggression incidents at Level 2 incident type. There were no HS 1 or 2 incidents in April 2024 related to aggression.

Figure 2: Serious patient incidents in SLHD by confirmed harm score and PIT - April 2024



^{*} For further information regarding ims+ principal incident types and subcategories, please refer to the ims+ Quick Reference Guide (QRG)

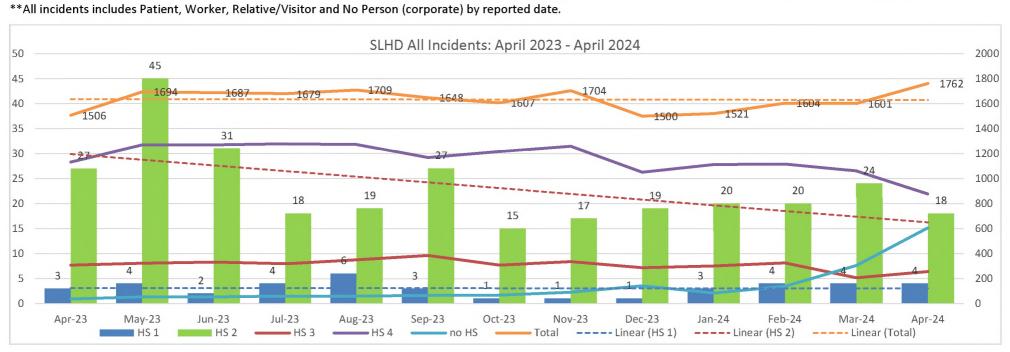
- Incident Types - Patients

Section 3: **All incidents by confirmed Harm Score

Table 3.1 and Figure 3.1– all incidents notified in ims+ by confirmed Harm Score April 2023 – April 2024, with 13-month average

| Harm Score | Apr-23 | May-23 | Jun-23 | Jul-23 | Aug-23 | Sep-23 | Oct-23 | Nov-23 | Dec-23 | Jan-24 | Feb-24 | Mar-24 | Apr-24 | 13M Average |
|---------------|--------|--------|--------|--------|--------|--------|--------|--------|--------|--------|--------|--------|--------|----------------|
| HS 1 | 3 | 4 | 2 | 4 | 6 | 3 | 1 | 1 | 1 | 3 | 4 | 4 | 4 | 3 |
| HS 2 | 27 | 45 | 31 | 18 | 19 | 27 | 15 | 17 | 19 | 20 | 20 | 24 | 18 | 25 |
| HS 3 | 307 | 323 | 332 | 319 | 351 | 386 | 309 | 336 | 287 | 301 | 325 | 206 | 256 | 333 |
| HS 4 | 1132 | 1269 | 1269 | 1278 | 1273 | 1167 | 1215 | 1259 | 1051 | 1113 | 1117 | 1062 | 878 | 1202 |
| no HS | 37 | 53 | 53 | 60 | 60 | 65 | 67 | 91 | 142 | 84 | 138 | 305 | 606 | 60 |
| Total | 1506 | 1694 | 1687 | 1679 | 1709 | 1648 | 1607 | 1704 | 1500 | 1521 | 1604 | 1601 | 1762 | 1623 |

An area of improvement is to ensure Harm Scores are confirmed as soon as possible, with an increasing number of incidents without a confirmed Harm Score across 13 months.



Section 4: Clinical Investigation (CI) and Clinical Safety Check (CSC) Reports

- Completed and approved in April 2024 (n=33)
- Data includes incidents reviewed using a rapid risk methodology.
- The yellow column represents the progressive total for 2024 to date (n=88).

Table 4: Approved CI and CSC reports

| 2024 - Clinical Investigation and Clinical Safety Check Reports approved - SLHD YEAR TO DATE | Jan-24 | Feb-24 | Mar-24 | Apr-24 | May-24 | Jun-24 | Jul-24 | Aug-24 | Sep-24 | Oct-24 | Nov-24 | Dec-24 | YTD |
|--|--------|--------|--------|--------|--------|--------|--------|--------|--------|--------|--------|--------|-----|
| Facility | | | | | | | | | | | | | |
| Balmain | 7 | 1 | 2 | 8 | | | | | | | | | 18 |
| Canterbury | | | | | | | | | | | | | 0 |
| Concord | 5 | 4 | 17 | 6 | | | | | - | | | | 32 |
| Royal Prince Alfred | 2 | 2 | 4 | 17 | | | | | | | | | 25 |
| Tresillian | | | | | | | | | | | | | 0 |
| Drug Health | 1 | | | | | | | | | | | | 1 |
| Mental Health | | 4 | 4 | | | | | | | | | | 8 |
| Oral Health | | | 2 | 2 | | | | | | | | | 4 |
| Community Health | | | | | | | | | | | | | 0 |
| Pathology | | | | | | | | | | | | | 0 |
| rpavirtual | | | | | | | | | | | | | 0 |
| Breast Screen | | | | | | | | | | | | | 0 |
| Special Health Accommodation | | | | | | | | | | | | | 0 |
| Vaccination Centres | | | | | | | | | | | | | 0 |
| SLHD Aged Care and Rehabilitation | | | | | | | | | | - 4 | | | 0 |
| Clinical Stream | | | | | | | | | | | | | |
| Aged Care & Rehabilitation | 10 | 4 | 8 | 9 | | | | | | | | | 31 |
| Anaesthetics and Pain Management | | | 1 | 1 | | | | | | | | | 2 |
| Allied Health | | | | | | | | | | | | | 0 |
| Cancer | | 1 | | 1 | | | | | | 71 | | | 2 |
| Cardiovascular | 3 | 1 | 5 | 4 | | | | | | 1 | | | 13 |
| Community Health | | | | | | | | | | | | | 0 |
| Critical Care and Respiratory | | 1 | 1 | 5 | | | | | | | | | 7 |
| Drug Health | 1 | | | | | | | | | | | | 1 |
| Gastroenterology Liver | 0.0 | | 5 | 6 | | | | | | | | | 11 |
| Imaging | 1 | | | 1 | | | | | | | | | 2 |
| Mental Health | | 4 | 4 | | | | | | | | | | 8 |
| Neuroscience &BJCT | | | 1 | 2 | | | | | | | | | 3 |
| Oral Health | | | 2 | 2 | | | | | | | | | 4 |
| Pathology | | | | | | | | | | | | | 0 |
| Renal and Urology | | | 1 | 2 | | | | | | | | | 3 |
| rpavirtual | | | | | | | | | | | | | 0 |
| Special Health Accommodation | | | i- | | | | | | | | | | 0 |
| Vaccination Centres | | | | | | 1.19 | | | | | | | 0 |
| Women's & Babies, Paediatric & Neonatology | | | 1 | | | | | | | | | | 1 |
| Principal Incident Type | | | | | | | | | | | | | |
| Blood/Blood products | | 1 | | | | | | | | | | | 1 |
| Breach of Confidentiality/Privacy | | | | | | | | | | | | | 0 |
| Complications | 2 | 1 | 6 | 4 | | | | | | | | | 13 |
| Concerning behaviour | | 3 | 3 | 2 | | | | | | | | | 8 |

SLHD Patient Incident Summary Report – April 2024

| Deteriorating Patient | 1 | 1 | 2 | | | | | | 4 |
|--|---|-------|---|----|--|--|--|--|----|
| Devices Gases Consumables | | | 1 | | | | | | 1 |
| Diagnosis | | | | 1 | | | | | 1 |
| Facility/Outbreak Cluster | 5 | | | | | | | | |
| Falls | 2 | 5 | 9 | 21 | | | | | 37 |
| HAI | 2 | | 2 | 1 | | | | | 5 |
| Imaging | | | | | | | | | 0 |
| Incorrect Count &Retained Items | | | | 1 | | | | | 1 |
| Maternal and Newborn | | | 1 | | | | | | 1 |
| Medication IV Fluid | | | 1 | 1 | | | | | 2 |
| Nutrition and Food | | | | | | | | | 0 |
| Pathology | | 4 | | | | | | | 0 |
| Patient identification | | | 1 | | | | | | 1 |
| Radiation Oncology | | | | | | | | | 0 |
| Records/Systems/Data Security | | | | | | | | | 0 |
| Skin Integrity | 2 |) - (| | 1 | | | | | 3 |
| Transfer of Care, Handover and Transport | | | | | | | | | 0 |
| Treatment and General Care | 1 | | 3 | 1 | | | | | 5 |
| Venous Thromboembolism | | | | | | | | | 0 |

SLHD Confirmed Harm Score 1 and 2 patient incidents – April 2024

*Please note: "Nil" in L2 and L3 incident category indicates that the principal incident type (PIT) is not further defined in the system.

| Reference ID | Reported date | orted date Facility L1 Principal L2 Incident incident type category | | | | L3 Incident detail | Confirmed Harm Score | Age band |
|--------------|---------------|---|---------------------------------|-------------------------------|--------------------------------|--------------------|-------------------------|----------|
| INC894604 | 4/04/2024 | Canterbury Hospital | Falls | Nil | Nil | 1 | 85 - 89 years | |
| INC903792 | 17/04/2024 | Mental Health Service | Concerning Behaviour | Suspected suicide - community | Alleged | 1 | 65 - 69 years | |
| INC903784 | 17/04/2024 | Concord Hospital | Complications | Nil | Nil | 1 | 75 - 79 years | |
| INC906699 | 21/04/2024 | Mental Health Service | Concerning Behaviour | Suspected suicide - community | Actual | 1 | 25 - 29 years | |
| INC894336 | 3/04/2024 | RPA Hospital | Devices, Gases & Consumables | Medical equipment | Nil | 2 | 35 - 39 years | |
| INC895598 | 5/04/2024 | RPA Hospital | Devices, Gases & Consumables | Medical equipment | Device not working as intended | 2 | 70 - 74 years | |
| INC896280 | 6/04/2024 | Concord Hospital | Complications | Nil | Nil | 2 | 75 - 79 years | |
| INC900822 | 12/04/2024 | RPA Hospital | HAI | Nil | Nil | 2 | 70 - 74 years | |
| INC900919 | 12/04/2024 | Mental Health Service | Concerning Behaviour | Self-harm | Actual | 2 | 50 - 54 years | |
| INC901231 | 13/04/2024 | Mental Health Service | Falls | Nil | Nil | 2 | 70 - 74 years | |
| INC901877 | 14/04/2024 | RPA Hospital | Deteriorating Patient | Nil | Nil | 2 | 30 - 34 years | |

| Reference ID | Reported date | Facility | L1 Principal incident type | L2 Incident category | L3 Incident detail | Confirmed Harm Score | Age band |
|--------------|---------------|------------------------|----------------------------|----------------------|-----------------------------|-------------------------|---------------|
| INC902848 | 16/04/2024 | RPA Hospital | HAI | Nil | Nil | 2 | 70 - 74 years |
| INC903037 | 16/04/2024 | RPA Hospital | HAI | Nil | Nil | 2 | 17 - 19 years |
| INC903897 | 17/04/2024 | RPA Hospital | Complications | Nil | Nil | 2 | 65 - 69 years |
| INC907386 | 22/04/2024 | RPA Hospital | Complications | Nil | Nil | 2 | 25 - 29 years |
| INC907598 | 22/04/2024 | Drug Health Service | HAI | Nil | Nil | 2 | 25 - 29 years |
| INC907038 | 22/04/2024 | Concord Hospital | Falls | Nil | Nil | 2 | 80 - 84 years |
| INC909190 | 24/04/2024 | RPA Hospital | Medication and IV Fluids | Administration | Medicine ceased or withheld | 2 | 55 - 59 years |
| INC910213 | 26/04/2024 | RPA Hospital | HAI | Nil | Nil | 2 | 85 - 89 years |
| INC912989 | 30/04/2024 | RPA Hospital | Complications | Nil | Nil | 2 | 75 - 79 years |
| INC912636 | 30/04/2024 | RPA Hospital | Diagnosis | Delayed diagnosis | Nil | 2 | 45 - 49 years |

Data extracted from ims+ 9 May 2024